

# Specification guide HearLink 9040 | 7040 | 5040 miniRITE T R

HearLink miniRITE T R is a rechargeable receiver-in-the-ear hearing instrument suitable for slight to profound hearing losses. Powered by AI sound technology, the HearLink miniRITE T R includes our most advanced audiological features in SoundMap 2 Plus. Thanks to updated Bluetooth® Low Energy, it directly connects to iOS (iPhone, iPad, iPod) and Android™ devices. The miniRITE T R comes with the miniFit speaker system, which includes four power levels and a wide variety of domes and custom molds.

Speaker 60 Speaker 85 Speaker 100 Speaker 105





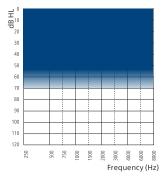


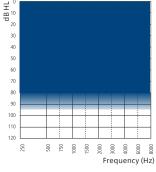


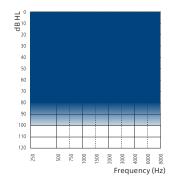
9040 | 7040 | 5040 MNR T R (HER9042, HER7042, HER5042)

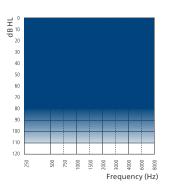












## **Technical features**

- Direct audio streaming (compatible with iOS and Android devices)
- Hands-free communication\*\*
- 2.4 GHz Bluetooth® Low Energy
- NFMI (near-field magnetic induction)
- Double push button
- Telecoil
- miniFit speakers
- Hydrophobic coating
- IP68 rated
- LED visual indicator

## **Accessories\***

- Philips HearLink 2 app (compatible with iOS and Android devices)
- Philips Remote Control
- Philips TV Adapter
- Philips AudioClip
- Noahlink Wireless (wireless programming interface)

Philips HearLink is a Made for iPhone, iPad, iPod hearing aid. Direct Audio Streaming for Android devices requires Android 10 or later, Bluetooth\* 5.0 and an implementation of Audio Streaming for Hearing Aids (ASHA) on the Android device. For information on compatibility, please visit hearingsolutions.philips.com/compatibility. Apple, the Apple logo, iPhone, iPad, and iPod touch are trademarks of Apple Inc., registered in the U.S. and other countries.

The Bluetooth\* word mark and logos are registered trademarks owned by the Bluetooth SIG, Inc. and any use of such marks by Demant A/S is under license.

Other trademarks and trade names are those of their respective owners.

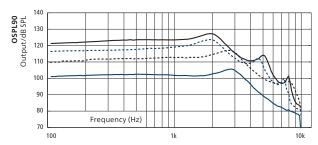
<sup>\*</sup> Please refer to hearing solutions. philips. com for additional information and support.

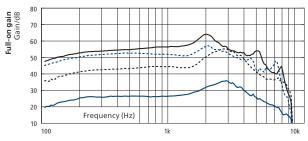
<sup>\*\*</sup> Available from FW 1.0 with select iPhone and iPad models.

## HearLink 9040

-Speaker 60 ··· Speaker 85 ··· Speaker 100 - Speaker 105

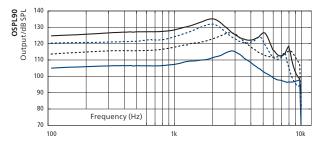
## **2CC Coupler**

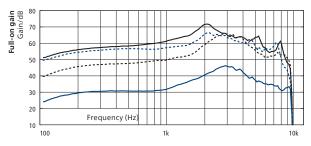




	Speaker 60	Speaker 85	Speaker 100	Speaker 105
OSPL90, Peak (dB SPL)	106	117	124	127
OSPL90, 1600 Hz (dB SPL)	102	113	122	126
OSPL90, HFA (dB SPL)	103	114	120	123
Full-on gain, Peak (dB)	36	55	57	64
Full-on gain, 1600 Hz (dB)	29	45	52	59
Full-on gain, HFA (dB)	30	48	53	58
Reference test gain (dB)	26	37	42	47
Battery	Li-ion	Li-ion	Li-ion	Li-ion
Expected operating time, hours <sup>1</sup>	24	24	24	24
Distortion 500/800/1600 Hz (%)	<2/<2/	<2/<2/	<2/<2/	<2/<2/<2
Frequency range (Hz)	100-9400	100-8900	100-7500	100-7900
Equivalent Input Noise (dB SPL) <sup>2</sup>	17	18	16	16
Telecoil 1 mA/m 1000 Hz, ANSI (dB SPL)	59	76	86	89
Telecoil HFA SPLITS (dB SPL)	83	94	100	105

## **Ear Simulator**





	Speaker 60	Speaker 85	Speaker 100	Speaker 105
OSPL90, Peak (dB SPL)	116	127	132	135
OSPL90, 1600 Hz (dB SPL)	110	121	130	133
OSPL90, HFA (dB SPL)	110	122	127	131
Full-on gain, Peak (dB)	46	66	66	72
Full-on gain, 1600 Hz (dB)	37	53 56	60 61	66 65
Full-on gain, HFA (dB)	38			
Reference test gain (dB)	31	46	53	58
Battery	Li-ion	Li-ion	Li-ion	Li-ion
Expected operating time, hours <sup>1</sup>	24	24	24	24
Distortion 500/800/1600 Hz (%)	<2/<3/<2	<2/<4/<5	<9/<6/<3	<2/<2/<4
Frequency range (Hz)	100-9600	100-9500	100-8900	100-9100
Equivalent Input Noise (dB SPL) <sup>2</sup>	18	21	17	16
Telecoil 1 mA/m 1600 Hz, IEC (dB SPL)	68	84	91	96

<sup>1)</sup> Expected operating time for rechargeable battery depends on use pattern, active feature set, hearing loss, sound environment, battery age and use of wireless accessories.

### Warning to the hearing aid dispenser

<sup>2)</sup> Technical data measured with expansion, corresponding to the test box measurement settings.

"2cc" refers to a coupler according to IEC 60318-5:2006. "Ear simulator" refers to a coupler according to IEC 60318-4:2010.

Applied versions: IEC 60118-0 /A1:1994, IEC 60118-1 /A1:1998, IEC 60118-7: 2005, ANSI S3.22: 2014, IEC 60118-0:2015. Full-on gain is measured with the gain control of the hearing instruments set to its full-on position minus 20 dB and with an input SPL of 70 dB. This is to obtain a gain response equal to the full-on gain response from e.g. IEC 60118-0+A1:1994 but without influence of feedback.

## HearLink 7040 | 5040

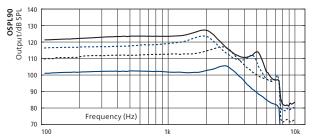
HER7042, HER5042 MNR T R

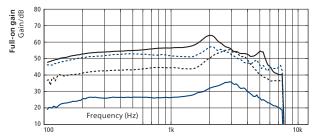
-Speaker 60 ··· Speaker 85

··· Speaker 100

**-** Speaker 105

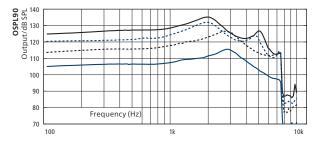
## **2CC Coupler**

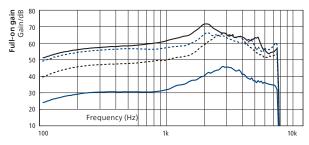




	Speaker 60	Speaker 85	Speaker 100	Speaker 105
OSPL90, Peak (dB SPL)	106	117	124	127
OSPL90, 1600 Hz (dB SPL)	102	113	122	126
OSPL90, HFA (dB SPL)	103	114	120	123
Full-on gain, Peak (dB)	36	55	57	64
Full-on gain, 1600 Hz (dB)	29	45	52	59
Full-on gain, HFA (dB)	30	48	53	58
Reference test gain (dB)	26	37	42	47
Battery	Li-ion	Li-ion	Li-ion	Li-ion
Expected operating time, hours <sup>1</sup>	24	24	24	24
Distortion 500/800/1600 Hz (%)	<2/<2/	<2/<2	<2/<2/	<2/<2
Frequency range (Hz)	100-7500	100-7500	100-7500	100-7500
Equivalent Input Noise (dB SPL) <sup>2</sup>	17	18	17	16
Telecoil 1 mA/m 1000 Hz, ANSI (dB SPL)	58	77	86	89
Telecoil HFA SPLITS (dB SPL)	83	94	100	104

## **Ear Simulator**





	Speaker 60	Speaker 85	Speaker 100	Speaker 105
OSPL90, Peak (dB SPL)	116	127	132	135
OSPL90, 1600 Hz (dB SPL)	110	121	130	133
OSPL90, HFA (dB SPL)	110	122	127	131
Full-on gain, Peak (dB)	46	66	66	72
Full-on gain, 1600 Hz (dB)	37	53	60	66
Full-on gain, HFA (dB)	38	56	61	65
Reference test gain (dB)	31	46	53	58
Battery	Li-ion	Li-ion	Li-ion	Li-ion
Expected operating time, hours <sup>1</sup>	24	24	24	24
Distortion 500/800/1600 Hz (%)	<2/<3/<2	<2/<4/<5	<9/<6/<3	<2/<2/<4
Frequency range (Hz)	100-7500	100-7500	100-7500	100-7500
Equivalent Input Noise (dB SPL) <sup>2</sup>	19	22	17	16
Telecoil 1 mA/m 1600 Hz, IEC (dB SPL)	68	84	91	96

<sup>1)</sup> Expected operating time for rechargeable battery depends on use pattern, active feature set, hearing loss, sound environment, battery age and use of wireless accessories.

#### Warning to the hearing aid dispenser

<sup>2)</sup> Technical data measured with expansion, corresponding to the test box measurement settings.

"2cc" refers to a coupler according to IEC 60318-5:2006. "Ear simulator" refers to a coupler according to IEC 60318-4:2010.

Applied versions: IEC 60118-0 /A1:1994, IEC 60118-1 /A1:1998, IEC 60118-7: 2005, ANSI S3.22: 2014, IEC 60118-0:2015. Full-on gain is measured with the gain control of the hearing instruments set to its full-on position minus 20 dB and with an input SPL of 70 dB. This is to obtain a gain response equal to the full-on gain response from e.g. IEC 60118-0+A1:1994 but without influence of feedback.

## **Feature overview**

	HearLink 9040	HearLink 7040	HearLink 5040	
SoundMap 2 Plus				
Amplification				
Frequency Bandwidth	10 kHz	8 kHz	8 kHz	
Extended Dynamic Range	•	•	-	
Low Frequency Enhancement	•	•	•	
Frequency Lowering	•	•	•	
Comfort Control	4 options	2 options	-	
Noise Control				
Speech Clarifier	3 options	2 options	-	
Transition	4 options	3 options	2 options	
Directionality				
Pinna Mode	2 options	2 options	•	
Omni Directionality	•	•	•	
Fixed Directional	•	•	•	
Adaptive Directionality	•	•	•	
Dynamic Directionality	3 options	2 options	•	
Al Noise Reduction				
Noise Reduction Mode	4 options	4 options	3 options	
Special Noise Management	·		<u> </u>	
Soft Noise Management	•	•	•	
SoundProtect Wind Noise Management	•	•	•	
SoundProtect Transient Noise Reduction	6 options	5 options	4 options	
Binaural Noise Management	•	•	-	
Feedback Canceller				
Strength control	•	•	•	
SoundTie 2				
iOS and Android direct streaming	•	•	•	
Hands-free communication for iOS	•	•	•	
Binaural coordination				
NFMI	•	•	•	
Binaural Volume and Program Change	•	•	•	
Non-Telephone Ear Control	•	•	•	
Programming Options				
General	•	•	•	
Fitting Bands	24	20	18	
Environments	13	12	12	
Manual Listening Programs	4	4	4	
HiFi Music Program	•	•	•	
Airplane Program	•	-	-	
Data Logging	•	•	•	
Connection Count	•	•	•	
Audible Indicators & Notify Me	•	•	•	
Adaptation Manager	•	•	•	
CROS compatibility	•	•	•	
Tinnitus SoundSupport	•	•	•	

 $Hear Link\ 9040 | 7040 | 5040\ MNR\ T\ R\ instruments\ can\ be\ programmed\ with\ Hear Suite\ 2023.1\ or\ higher$ 

## **Operating and charging conditions** Temperature: +5°C to +40°C (41°F to 104°F)

Humidity: 5% to 93% relative humidity, noncondensing

Atmospheric pressure: 700 hPa to 1060 hPa

## Storage and transportation conditions

Temperature and humidity shall not exceed the below limits for extended periods during transportation and storage.

## Transport

Temperature:  $-20^{\circ}\text{C}$  to  $+60^{\circ}\text{C}$  ( $-4^{\circ}\text{F}$  to  $140^{\circ}\text{F}$ ) Humidity: 5% to 93% relative humidity, non-condensing

Atmospheric pressure: 700 hPa to 1060 hPa

#### Storage


Temperature: -20°C to +30°C (-4°F to 86°F) Humidity: 5% to 93% relative humidity, non-condensing

Atmospheric pressure: 700 hPa to 1060 hPa

## Charger, miniRITE T R – Overview

## Charger, miniRITE T R

The charger for HearLink miniRITE TR uses inductive technology that allows contactless charging of two hearing instruments via induction coil. Furthermore, the magnetic connection in the charger prevents the hearing instruments from falling out. When the hearing instruments are inserted into the charger, it automatically starts charging. The hearing instruments turn ON when they are removed from the charger.



## **Packaging set**

- Travel pouch
- User Guide
- Power supply plug

## Charging time of lithium-ion battery

- 3 h = Fully charged
- 1 h = 50 % charged
- 30 min = 25 % charged

<sup>&</sup>lt;sup>1)</sup> Power plug will vary from country to country \* USB 2.0 high power (500 mA output) required.

# Charger, miniRITE T R – Technical data

## Charger, miniRITE T R

Charger, minute E i it	
Designed for/compatibility	HearLink miniRITE T R
Dimensions	Ø95 mm /total height of 39 mm
Weight	135 grams (5 oz)
Color	Black
Power supply plug	USB A
Status indications	LED on charger indicates Charger ON/OFF status LED on hearing instrument indicates charging status
Charging time of hearing instruments	Max 3 hours depending on initial state of the battery (Temperature: $+10$ °C to $+35$ °C ( $+50$ °F to $+95$ °F))  Max 4 hours depending on initial state of the battery (Temperature: $+5$ °C to $+10$ °C ( $+41$ °F to $+50$ °F)) / $+35$ °C to $+38$ °C ( $+95$ °F to $+100$ °F))
Power source	Supplied power supply unit
Input voltage	5 V DC
Input current	< 0.2 A (charging two hearing instruments) <10mA stand-by (no hearing instruments inserted)
Cable	Fixed mounted cable / 150 cm
Connected to external equipment	When connected to external equipment plugged into a wall outlet, this equipment must comply with IEC-62368 (or IEC-60065, IEC-60950 until June 20, 2019) or equivalent safety standards.
Conditions of use	
Operating conditions	Temperature: +5°C to +38°C (+41°F to +100°F) Relative humidity: 5% to 93%, non-condensing
Storage and transportation conditions	Temperature: –25°C to +70°C (–13°F to +158°F) Relative humidity: 5% to 93%, non-condensing
Atmospheric pressure	700 hPa to 1060 hPa
Technical data: Power supply unit	
Power supply unit	AN05x – 050A
Input voltage	100 – 240 V AC
Input current	0.2 A
Input frequency	50 – 60 Hz
Output voltage	5 V DC
Output current	1 A





**IP68** 

hearing solutions. philips. com